

### RAPIDDECK

**COLD APPLIED PMMA LIQUID SYSTEM** 


















RapidDeck is LRS' unique PMMA, high performance, rapid curing, cold liquid applied range of waterproofing. With a typical curing time of 20 minutes our Rapid Range of products are suitable for year round application. Applied by brush or roller, RapidDeck is one of the fastest and most cost effective waterproofing options for both commercial and residential projects.

With over 200% elasticity RapidDeck is tough, yet flexible enough to deal with most roof movement, unlike rigid systems. The RapidDeck range comes with our manufacture's product guarantee of 10 years, is UV stable and typically cures within 20 minutes.

RapidDeck is ideal for domestic, or small industrial projects and comes with an Anti-Skid finish. Designed for walkways or balconies, it comes in grey as standard or black if required (please call for other colour requirements, subject to minimum orders).

RapidDeck is designed so that it can be applied directly onto most surfaces without the need for primer. This means that it can be incorporated into the building of a new roof; applied onto OSB3 boards. Alternatively used to overcoat existing old or failed membranes including; felt, asphalt, metal, GRP etc, eliminating the need for stripping the roof and disturbing the substrate, saving time and money whilst limiting disruption on site.

RapidDeck is a 2-component system which is simple to apply and due to its liquid application and versatility to adhere to most surfaces RapidDeck will self terminate, in most cases eliminating the requirement for flashings, new trims and expensive detailing.


It's fully bonded application prevents tracking of water and its seamless finish eliminates the risk inherent in jointed systems.

Unlike most liquid applied systems, RapidDeck is designed to be applied without a reinforcement carrier which makes it more simple, faster and less complicated to apply, creating a smoother finish without voids or tenting.

Cold weather application - designed to cure down to 0°c RapidDeck allows application even during the coldest of weather.

Suitable for application on to: OSB3 Roofing Boards, Old Felt, Asphalt, Concrete, Metal, Old Fibre Glass and compatible with standard GRP trims.





#### **USES:**

RapidDeck is designed so that it can be applied directly onto most surfaces without the need for primer. This means that it can be incorporated into the building of a new roof; applied onto OSB3 boards.

Alternatively used to overcoat existing old or failed

Alternatively used to overcoat existing old or failed membranes including; felt, asphalt, metal, GRP etc, eliminating the need for stripping the roof and disturbing the substrate, saving time and money whilst limiting disruption on site.

#### **MIXING THE CATALYST:**

It is advised that all products are mixed using a paddle mixer where available, or with similar apparatus. Ensure all products are mixed thoroughly to ensure even curing.

Typically, 1 minute of mixing is sufficient. All products within the RapidDeck range are two-part, base product and catalyst. Once catalyzed (catalyst mixed into the base product) you will have up to 20 minutes in which to apply the product to the required area or application.

It is advised to always decant only the amount of product that can be applied within 10 minutes to avoid unnecessary wastage and avoid shortage of product. When applying the product, it is advisable to pour directly onto the surface to avoid any accelerated curing that can occur from excess heat generated within the tin by the catalysing process.

#### **CATALYST RATIO:**

Equates to 2% of the main product, 20g of catalyst to every 1kg of product.

PRODUCT VOLUME	CATALYST
1kg	20g
5kg	100g
10kg	200g

PHYSICAL PROPERTIES & SPECIFICATIONS		
Colour:	Grey or Black	
Ral:	7031	
Flash point:	10°C	
Ignition temp:	275°C	
Elongation:	200%	
Cure time:	Approx. 20 mins	
Surface temp:	0°C - 40°C	
Vapor pressure at 20°c:	38.7 hPa	
Density at 20°c:	1.6g / cm3	



#### **APPLICATION:**

Once the surface is cleaned and fully prepared RapidDeck can be applied using a brush or short piled roller.

Application surface temperatures must be between 0°c and 40°c. RapidDeck should always be applied in 2 coats.

All joints / vulnerable areas need to be reinforced using LRS detailing Primer and LRS Joint Tape. Once cured apply 2 coats of RapidDeck.

#### **CLEANING THE SUBSTRATE:**

The best method to ensure the surface is clean from loose dirt, dust and natural growth would be a power washer, we recommend a minimum of 2000psi power washer.

If a pressure washer is not possible, the contractor must deem the most appropriate method of cleaning that achieves a similar clean to that of a 2000psi pressure wash.

A clean surface is critical for a successful bond of the RapidDeck, if the surface is dirty or dusty the RapidDeck will only bond to this rather than the substrate it is intended for.

#### **FULLY PREPARED SUBSTRATE:**

Ensure the substrate is fully prepared before applying any Detailing Primer or RapidDeck Waterproof. All Joints that are over 3mm will need to be filled using RapidDeck Crack & Joint Filler or LRS PU Mastic.

If these joints are not filled this could lead to pinholes within the waterproofing membrane.

All brickwork / screed should be checked for cracks and damage, then repaired where necessary. Any repairs made using concrete will need to be completely dry which is typically 28 days.

#### **DETAILING:**

All details must be completed first before the start of the main waterproofing application.

Upstand details should be detailed up a minimum of 150mm where possible. Any details that do not meet the 150mm height requirement would need to be terminated either using a termination bar or LRS PU Mastic.

All Joints / vulnerable areas should be reinforced using Detailing Primer and Joint Tape.

Detailing Primer should be applied over the joint at a coverage rate of 0.3kg per m<sup>2</sup> and immediately lay the joint tape into the wet primer, with a loaded roller fully saturate the joint tape and ensure this is embedded to remove any pinholes within the tape.

#### **SNAGGING:**

Once the detailing is complete the roof should be snagged to remove any wicks created in the detailing stage of the application. This can be done by lightly sanding the wick to remove it with 80 grit sandpaper or similar.

#### **RAPIDDECK BASECOAT:**

On completion of the snagging the RapidDeck should be applied over the main roof area.

This can be done in 1 coat at a coverage rate of 1.5kg per m<sup>2</sup> using a 9" short piled roller.

Ensure the RapidDeck tins are gridded out over the roof area so the RapidDeck is applied at the correct coverage rate.

#### **RAPIDDECK ANTI-SKID:**

RapidDeck Anti-Skid should be applied at a coverage rate of Ikg per m<sup>2</sup> over the completed RapidDeck Waterproof or as a stand-alone Anti-Skid. If on its own the surface must be fully primed, before the application of Anti-Skid.

Between 3-10 minutes or just before the Anti-Skid is cured the Anti-Skid should be back rolled with a dry roller to agitate the aggregate to provide the Anti-Skid finish, leaving the aggregate proud of the surface and not smooth.

#### **PACKAGING:**

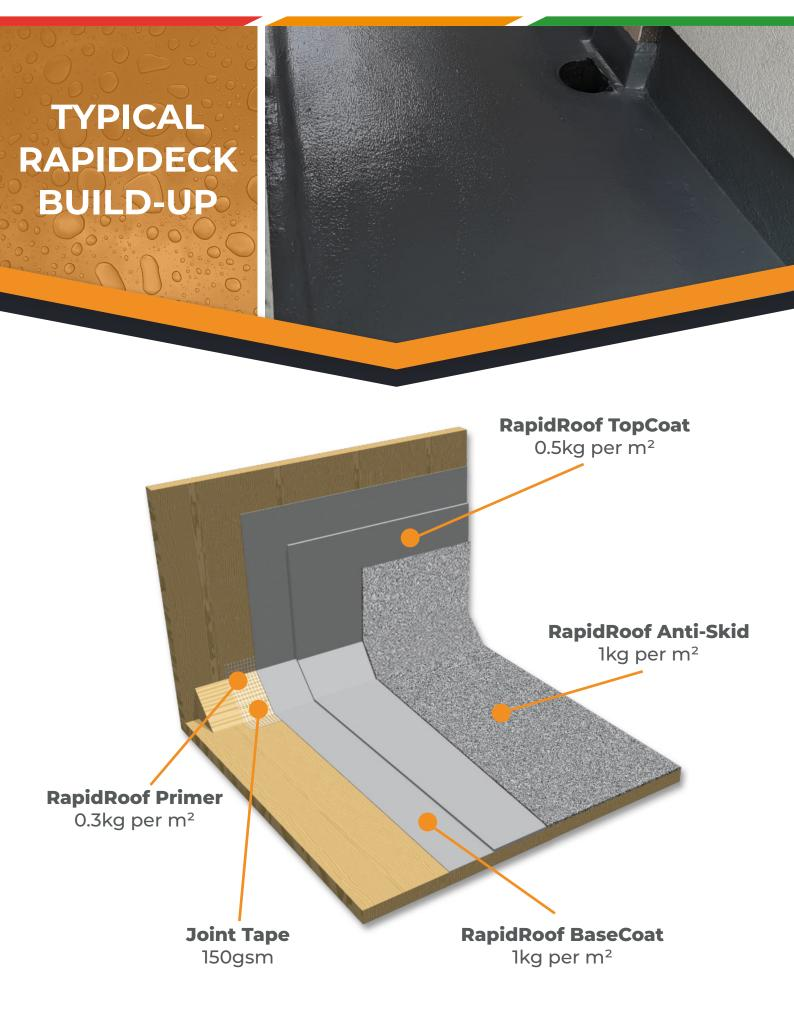
Detailing Primer – 1.5kg, 3kg, 5kg RapidDeck Waterproof - 5kg, 7.5kg, 10kg Anti-Skid – 5kg, 10kg Joint Tape – 100mm x 25lm 100mm x 180m

#### **CAUTION:**

Do not use near open flame. Avoid breathing in fumes and prolonged contact with skin. Do not take internally. If swallowed, do not induce vomiting.

Call a doctor immediately. Keep out of reach of children.
Coating must be dry before exposure to water. Store in a
heated room and keep container covered when not in use.
Do not thin. Dispose of in an environmentally safe manner.
Cover air intakes during application and while drying.





## Circa 20 Minute Cure Cures down to 0°c Fully Flexible Tough Seamless Fully Bonded

TECHNICAL STATISTICS			
Dry film thickness:	1.5mm - 2mm		
Application rate:	1.5kg / 2kg per m <sup>2</sup>		
Cure time:	20 minutes		
Fire test:	AC		
Application temperature:	0°с - 40°с		
Specific gravity:	1.65g / cm <sup>3</sup>		
Load Strength:	150N		
Elongation:	200%		

SUITABLE SURFACES (Detailing Primer required)				
	(CAPIDROOF.	CAPIDROOFPRO.		
Concrete	Fully prime 🧹	Fully prime 🗸		
Old Felt	Prime joints 🗸	Fully prime 🗸		
Asphalt	Prime joints 🗸	Fully prime 🗸		
OSB3	Prime joints 🗸	Fully prime 🗸		
Metal	Prime joints 🗸	Fully prime 🗸		
Old fibre glass	Prime joints 🗸	Fully prime 🗸		
Single Ply	Fully prime 🗸	Fully prime 🗸		

PRODUCT RANGE TABLE			
PRODUCT	SIZE	CODE	COLOUR
Detailing Primer	1.5kg	RRGP1.5	Clear
Detailing Primer	3kg	RRGP3	Clear
Detailing Primer	5kg	RRGP5	Clear
Waterproof	5kg	RRWP5	Black & Grey
Waterproof	7.5kg	RRWP7.5	Black & Grey
Waterproof	10kg	RRWP10	Black & Grey
Anti-Skid	5kg	RRAS5	Black & Grey
Anti-Skid	10kg	RRAS10	Black & Grey
Joint Tape	100mm x 25m	RRWJT100	White
Chopped Strand Matting	1m x 180lm	RRCSM1	White
Waterproof Kit	5m²	RRWPKIT5	Black & Grey
Waterproof Kit	10m²	RRWPKIT10	Black & Grey
Waterproof Kit	20m²	RRWPKIT20	Black & Grey
Anti-Skid Kit	5m²	RRASKIT5	Black & Grey
Anti-Skid Kit	10m²	RRASKIT10	Black & Grey
Anti-Skid Kit	20m²	RRASKIT20	Black & Grey
Waterproof & Anti-Skid Kit	5m²	RRWPASKIT5	Black & Grey
Waterproof & Anti-Skid Kit	10m²	RRWPASKIT10	Black & Grey
Waterproof & Anti-Skid Kit	20m²	RRWPASKIT20	Black & Grey
Ponding Filler Kit	17kg	RRPF17	Grey
Crack & Joint Filler	10kg	RRCJF10	White
Catalyst	200g	RRC10	White
RapidRoof Pro Detailer	3kg	RRPRO3	Grey

**Note:** The information contained in this sheet is accurate to the best of our current knowledge. The products are of the highest quality and standard with regard to production tolerances. This product shall be applied strictly in accordance with the manufacturer's instructions. For specific advice regarding any aspect of our systems please consult our technical team.

#### **TRAINING**

#### **BECOME AN LRS APPROVED CONTRACTOR**

As a member of LRWA and accepted by the NFRC, we are passionate about waterproofing standards and ensuring contractors are fully trained on our systems so that projects are completed quickly and effectively.

Whilst our systems are designed to be comprehensive to apply and do not require application by an approved contractor, in order to get the best performance and benefit from extended guarantees we offer approved contractor status on all our systems.

#### **APPROVED CONTRACTOR STATUS**

LRS run approved contractor training schemes on all our systems. We also offer contractors full support and a preferred contractor list to building owners.

As an approved contractor you will receive exclusive access to our Pro systems across all our ranges including RapidRoof Pro, RapidGutter Pro, RapidDeck Pro, FastCoat

Pro and Elasto-Kote Pro. These are the third-party accredited systems which offer BBA, BDA, FM and NHBC accepted applications for New Build.

accepted applications for New Build.

#### **1 DAY TRAINING COURSE**

Our approved contractor training is a comprehensive 1-day programme which is highly recommended for both experienced liquid applicators and contractors new to liquid applied systems, as it provides valuable time saving tips and essential techniques.

#### **TECHNICAL**

At the heart of everything that LRS does it is our dedication to product performance and technical excellence. We believe that liquid waterproofing provides the best solutions for flat and pitched roofs, gutters, tanking and car parks.

We are dedicated to continually improving the quality of both our products and our service. We have a dedicated technical support team, supported by field based technical managers who can provide site specific specifications, telephone or onsite support.

Our downloadable product data sheets, application guides and certifications can be found on our website **www.lrs-systems.co.uk.** 

Further information about specific technical data can also be made available upon request by contacting our technical team who will be happy to help and can email the required information. For site specific specifications please contact the technical team on **01948 841 877**, select option 1 or email **technical@lrs-systems.co.uk.** 





# TECHNICAL AND CUARANTEES



#### **GUARANTEES AND TESTING**

Our systems are tested to the highest standards to ensure they are fit for purpose and deliver exceptional performance.

We only manufacture and distribute high performance materials and as such all our systems come with a 10 year guarantee as standard, with our pro ranges offering extended guarantees of up to 25 years.

Our products are third party accredited by the largest testing houses in Europe and the United States including BBA, BDA and Factory Mutual. Our production processes are externally audited to ensure complete quality control.

We continually test our products to the latest standards and whilst our testing certificates are available on our website our technical team are on hand to deal with specific test enquiries.

For further information visit **www.lrs-systems.co.uk** or call our team on **01948 841 877.** 

PRODUCT GUARANTEES BREAKDOWN		
CAPIDROOF.	10 year guarantee	
CAPIDROOF PRO.	Up to 20 years guarantee	
<b>CAPIDGUTTER</b> ®	10 year guarantee	
CAPIDGUTTER PRO.	15 year guarantee	
(RAPIDDECK.	10 year guarantee	
(RAPIDDECKPRO.	Up to 20 years guarantee	
CAPIDDECK. CAR PARK	10 year guarantee	
<b>G</b> ASTCOAT.	10 year guarantee	
GASTCOATPRO.	Up to 25 years guarantee	
ELASTO-KOTE.	10 year guarantee	
ELASTO-KOTE <i>PRO</i> .	Up to 20 years guarantee	



#### **LIQUID ROOFING SYSTEMS**

- Roofing House, Prees Green, Whitchurch, SY13 2BN
- 01948 841 877
- 01948 841 854
- enquiries@lrs-systems.co.uk
- www.lrs-systems.co.uk



